









Welcome to the future of electrical wire and cable - LifeGuard<sup>™</sup> Low Smoke Zero Halogen cable\* by Houston Wire & Cable Company (HWC). This exciting new product will change the way you think about cable construction, equipment protection and safety.

LifeGuard<sup>™</sup> cable is made using Low-Smoke Zero-Halogen compounds that provide many advantages over standard constructions of cable. Highly engineered polymers developed after years of research have produced a new generation of cable that has excellent electrical and mechanical characteristics, superior flame-resistance, low smoke production and reduced toxicity.



These cables are ideal for use in environments where high performance, reliability, and protection of life and equipment are required. Applications for LifeGuard™ cable are virtually endless. The advantages of this product make it an ideal candidate for use in a broad range of applications including:

- Utility: power generation, co-generation and merchant power
- Industrial Plants: petrochemical, pulp and paper, pharmaceutical, and waste water treatment
- Data Centers: computer rooms, switching centers and central offices
- Highly Populated Facilities: multi-story buildings, schools, hotels, hospitals, sports centers, airports, and mass transit stations

Read on to see for yourself why HWC's LifeGuard  $^{\intercal M}$  cable is truly the cable of the future.



FEATURE	ADVANTAGE	BENEFIT
Zero Halogen content	When burned - Very low smoke production	Reduced vision impairing smoke
	Low toxicity	No harm to individuals from halogenated acid gases
	Non-corrosive	No harm to equipment and computers from halogenated acid gases
Highly flame-retardant	No thermoplastic drip	Burns to an ash and will not propagate flame
Excellent electrical properties	Low dielectric constant	Good electrical insulator
	Good thermal endurance	Dependable long-term performance
Excellent mechanical properties	Good moisture and fluid resistance	Can be used in a broad range of demanding applications
	Flexible	Easy to bend and install
	Superior cut-through, crush and abrasion resistance	Good for use in harsh environments
	Slick finish - low coefficient of friction	Easy to pull

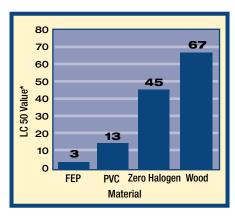


# What are Halogens and why are they dangerous?

Halogens are a group of highly reactive elements including fluorine, chlorine, bromine, iodine and astatine. When products containing halogens are burned, they can produce very dangerous gases. Public awareness of these dangers began years ago after several tragic fires claimed the lives of victims who inhaled these deadly halogenated fumes.

Highly publicized cable fires, including those at the Beverley Hills Supper Club, London's Kings Cross Underground Station and Germany's Düsseldorf Airport have lead to important changes that significantly limit where cables containing halogens may be used. Many organizations, local authorities and governments have undertaken broad initiatives to eliminate the production of halogenated material. In Asia, the United Kingdom and many European communities, the use of wire and cable containing halogens is highly regulated, and in some areas completely prohibited.

#### **Toxicity of Materials**



\*University of Pittsburgh Toxicity Test LC 50 Value - Lethal concentration of a material in air that kills 50% of test animals 0 = Worst 100 = Best

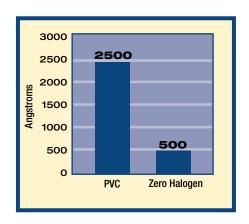


### Why is zero Halogen cable better?

Two halogens — chlorine and fluorine, are found in many compounds that are used for insulating and jacketing electrical wire and cable. Many common materials like PVC, CPE, Hypalon®, Neoprene®, FEP and PTFE Teflon® contain significant amounts of these halogens. PVC for example, contains 29% chlorine by weight, CPE 19% chlorine by weight, and Teflon® 76% fluorine by weight.

Halogenated compounds are normally very stable. When they burn, however, the halogens separate and become highly reactive - forming very toxic, extremely dangerous, highly corrosive gases that can significantly damage organic, inorganic and metallic materials. The hydrogen chlorine gas produced from burning PVC for example, is very similar to "mustard" gas.

#### **Corrosion Index**



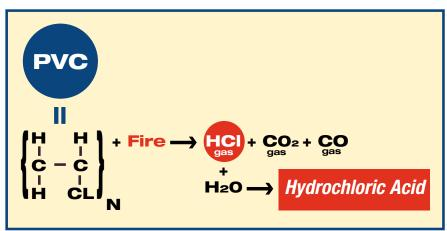






These halogenated gases are dangerous because when they come in contact with water — even minute amounts, they immediately form acids. The chlorine from PVC makes hydrochloric acid, and the fluorine from Teflon® makes hydrofluoric acid. These acids are among the strongest and most corrosive that exist. The water source that the gasses use to form these acids can be found almost anywhere — moisture in the eyes, throat and lungs of individuals with whom it comes in contact, as well as fire sprinkler systems and humidity in the air.

### **Decomposition of PVC Under Combustion**





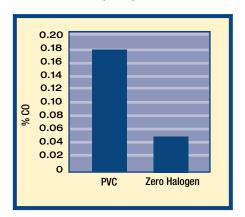


Fires involving the combustion of halogenated materials can be devastating. Inhalation of dangerous fumes can cause serious harm or even death to humans, and "acid rain" and acid fumes quickly destroy expensive industrial and computer equipment.

Cables containing halogens also produce significantly higher levels of carbon monoxide (CO) gas during combustion. Emission levels of this dangerous gas are

reduced by as much as 360% in non-halogenated cable constructions.

### Gas Analysis Carbon Monoxide (C0)%





Acid rain on computers



### Low Smoke = Increased Safety

When halogenated material burns it produces thousands of tiny particles consisting of gas, soot and chemical residue. This combination of byproducts is seen as smoke. Cable manufactured with non-halogenated material produces far less residue when burned. Less residue means less smoke.

LifeGuard™ cable jackets contain no halogens, so should it ever be exposed to flame, far less vision impairing smoke will be produced.







No Fire

Smoke from Non-Halogenated Fire\*

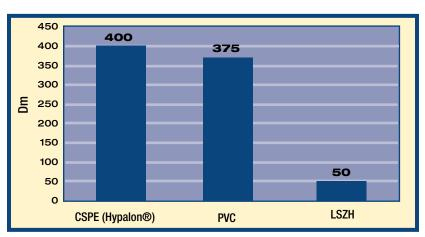
Smoke from Halogenated Fire\*

Clearly - it's easy to see the LifeGuard  $^{\text{TM}}$  advantage.

#### The Future

HWC's LifeGuard™ cable represents the latest innovation in cable design and technology. It provides significant advantages over traditional constructions of cable, and adds a new dimension of functionality, value and safety that has until now been largely unavailable. LifeGuard™ cable is the product of the future and we have it in stock and ready for immediate shipment.

### **Smoke Comparisons ASTM E662 Flaming Mode**



### HWC provides you with tomorrow's cable - today!



C	Cable Index		
Cable Description	Insulation	Jacket	Specification
Power Cable Single Conductor Power and Control		LS-ZH	HW020
Thermocouple Extension Cable 600 Volt Type TC EX, JX, KX, TX Single Pair - Shielded	XLP	LS-ZH	HW115
Instrumentation Cable 600 Volt Type TC Single & Multiple Pairs I/S & 0/S Single & Multiple Triads I/S & 0/S	XLP XLP	LS-ZH LS-ZH	HW120 HW121
Tray Cable 600 Volt, Control & Power Control Cable Control Cable - Shielded Power Cable Substation Control Cable - Shielded Substation Power Cable - Shielded	XLP, XHHW-2 XLP, XHHW-2 XLP, XHHW-2 XLP, XHHW-2 XLP, XHHW-2	LS-ZH LS-ZH LS-ZH LS-ZH LS-ZH	HW170 HW171 HW172 HW173 HW174
Medium Voltage Cable Single Conductor Power Cable 5KV/8KV Shielded 133% or 100% 8KV Shielded 133% 15KV Shielded 133%	EPR EPR EPR	LS-ZH LS-ZH LS-ZH	HW220 HW221 HW222
Armored Cable Impervious Continuously Welded Armour 600 Volt Control Cable/MC-HL 600 Volt Power Cable/MC-HL	XLP, XHHW-2 XLP, XHHW-2	LS-ZH LS-ZH	HW320 HW321



- 600 Volt UL 90°C
- · RHH or RHW/LS
- Low Smoke Zero Halogen Insulation/Jacket
- Tinned Copper Conductor



# **HW020 Specifications**

#### **Application:**

LifeGuard™ Low Smoke Zero Halogen cable is for use in harsh environments in a broad range of commercial, industrial and utility applications where reliability and maximum performance is required. It is highly flame-retardant, produces very small amounts of smoke when burned and contains no halogens. LifeGuard™ cable is ideal for applications where a high degree of safety and equipment protection is required.

LifeGuard™ is NEC listed as RHH or RHW/LS and approved for installation in conduit, duct, cable tray when CT rated; or other approved raceways. It is rated for use at 75°C in wet locations, 90°C in dry locations, 130°C for emergency overload conditions, and 250°C for short circuit conditions

#### **Product Features:**

- Cable tray rated on sizes 1/0 AWG and larger
- Sunlight-resistant
- Tinned conductor provides ease of termination and added protection in caustic environments
- Very low smoke production when burned
- Produces zero halogens during fire less toxic and corrosive
- Environmentally safe lead, sulfur and halogen free
- · Highly chemical-resistant
- Very flame-retardant
- Burns to an ash does not exhibit thermoplastic drip
- Excellent compression and impact resistance
- Superior tensile strength and abrasion resistance
- Flexible jacket with low coefficient of friction

#### **Conductor:**

Tin coated soft annealed copper per ASTM B-33, Class K, G or I flexible stranding per ASTM B-8

#### **Jacket**:

Thermoset, sunlight-resistant and flame-retardant Low Smoke Zero Halogen polyolefin per ICEA S-95-658, UL Standard 44 and UL Standard 1685

#### **Flame Tests:**

- 8 AWG -750 MCM, IEEE 1202 70,000 BTU/hr flame test, UL VW-1
- 10 AWG 14 AWG, UL VW-1

- NEMA WC-70
- UL Standard 1685 on sizes 8 AWG and larger for Type LS-Limited Smoke



Catalog No.	Size AWG/kcmil	Number of Strands	LS-ZH Insulation/ Jacket Thickness/Mils	Overall Diameter Inch	Net Weight Lbs/Mft
HW020 01401	14	41	45	.16	27
HW020 01201	12	65	45	.18	36
HW020 01001	10	49	45	.20	50
HW020 00801	8	49	60	.27	82
HW020 00601	6	63	60	.33	117
HW020 00401	4	105	60	.39	178
HW020 00201	2	161	60	.45	260
HW020 10101	1/0	266	80	.58	423
HW020 20101	2/0	342	80	.63	538
HW020 40101	4/0	532	80	.74	759
HW020 35001	350	882	95	.95	1302
HW020 50001	500	1225	95	1.09	1831
HW020 75001	750	1862	110	1.33	2752



# THERMOCOUPLE EXTENSION CABLE - EX,JX,KX,TX

- 600 Volt UL Type TC-LS, 90°C
- Single Pair
- Overall Shield
- XLP Insulation
- · Low Smoke Zero Halogen Jacket
- Solid Alloy Conductor



# **HW115 Specifications**

#### **Application:**

LifeGuard™ Low Smoke Zero Halogen\* cable is for use in thermocouple extension applications where protection from electrostatic interference is required. LifeGuard™ cable jackets are highly flame-retardant, produce very small amounts of smoke when burned and contain no halogens. LifeGuard™ cable is ideal for applications where a high degree of safety and equipment protection is required.

LifeGuard™ cable is UL listed as Type TC-LS and approved for installation indoors or outdoors, aerially, in conduits, ducts, cable trays and direct burial in circuits not exceeding 600 volts. It may be installed in temperatures as low as -30°C and used in NEC Class 1, Division 2 hazardous locations. It is UL approved for continuous operation at 90°C in wet and dry locations.

#### **Product Features:**

- Tray rated
- · Sunlight-resistant
- Approved for direct burial
- Overall shield provides protection from electrostatic interference
- Very low smoke production when burned
- LifeGuard™ jacket produces zero halogens during fire less toxic and corrosive
- LifeGuard™ jacket is environmentally safe lead, sulfur and halogen free
- · Highly chemical-resistant
- Very flame-retardant
- Burns to an ash does not exhibit thermoplastic drip
- Excellent compression and impact resistance
- Superior tensile strength and abrasion resistance
- Flexible jacket with low coefficient of friction

#### **Conductors:**

Annealed, solid thermocouple extension grade alloys calibrated to standard limits of error per ANSI-MC96.1  $\,$ 

#### Insulation

Cross-linked polyethylene (XLP) per UL Standard 44, color-coded per ANSI-MC96.1

#### **Overall Shield:**

Aluminum-polymer tape providing 100% coverage with a flexible 7 strand tinned copper drain wire

#### Jacket

Sunlight-resistant and flame-retardant, Low Smoke Zero Halogen polyolefin per UL Standard 1277 A ripcord is applied longitudinally under the jacket to facilitate stripping

#### Flame Tests:

UL Standard 1581 70,000 BTU/hr flame test

- UL Standard 1685
- NEC Type TC per articles 336, 392, and 501.4 (b) and Class 1 circuits per NEC article 725



Catalog No.	ANSI Type	Size AWG	Number of Pairs	Insulation Thickness/Mils	Jacket Thickness/Mils	Overall Diameter Inch	Net Weight Lbs/Mft
HW115 1601E	EX	16	1	30	45	.32	57
HW115 1601J	JX	16	1	30	45	.32	57
HW115 1601K	KX	16	1	30	45	.32	57
HW115 1601T	TX	16	1	30	45	.32	57



### **INSTRUMENTATION CABLE**

- 600 Volt UL Type TC-LS, 90°C
- Single & Multiple Pairs
- Individual and Overall Shield
- XLP Insulation
- Low Smoke Zero Halogen Jacket
- Tinned Copper Conductors



# **HW120 Specifications**

#### **Application:**

LifeGuard™ Low Smoke Zero Halogen\* cable is for use in instrumentation and process control applications where protection from electrostatic interference is required. LifeGuard™ cable jackets are highly flame-retardant, produce very small amounts of smoke when burned and contain no halogens. LifeGuard™ cable is ideal for applications where a high degree of safety and equipment protection is required.

LifeGuard™ cable is UL listed as Type TC-LS and approved for installation indoors or outdoors, aerially, in conduits, ducts, cable trays and direct burial in circuits not exceeding 600 volts. It may be installed in temperatures as low as -30°C and used in NEC Class 1, Division 2 hazardous locations. It is UL approved for continuous operation at 90°C in wet and dry locations, 130°C for emergency overload conditions, and 250°C for short circuit conditions.

#### **Product Features:**

- Tray rated
- · Sunlight-resistant
- Approved for direct burial
- Tinned conductors provide ease of termination and added protection in caustic environments
- Superior electrostatic interference protection from individual and overall shields
- Very low smoke production when burned
- LifeGuard™ jacket produces zero halogens during fire less toxic and corrosive
- LifeGuard™ jacket is environmentally safe lead, sulfur and halogen free
- Highly chemical-resistant
- Very flame-retardant
- Burns to an ash does not exhibit thermoplastic drip
- Excellent compression and impact resistance
- Superior tensile strength and abrasion resistance
- Flexible jacket with low coefficient of friction

#### **Conductors:**

7 strand tin coated, soft annealed copper per ASTM B-33, Class B stranding per ASTM B-8

#### Insulation:

Cross-linked polyethylene (XLP) per UL Standard 44

#### **Individual Shield:**

Aluminum-polymer tape providing 100% coverage with a flexible 7 strand tinned copper drain wire

#### **Overall Shield:**

Aluminum-polymer tape providing 100% coverage with a flexible 7 strand tinned copper drain wire

#### Jacket:

Sunlight-resistant and flame-retardant, Low Smoke Zero Halogen polyolefin per UL Standard 1277 A ripcord is applied longitudinally under the jacket to facilitate stripping

All data subject to change without notice.



#### Flame Tests:

UL Standard 1581 70,000 BTU/hr flame test

#### **Color Code:**

ICEA Method 9: black and white twisted pairs with numbers

- UL Standard 1685
- NEC Type TC per articles 336, 392, and 501.4 (b) and Class 1 circuits per NEC article 725

Catalog No.	Size AWG	Number of Pairs	Insulation Thickness/Mils	Jacket Thickness/Mils	Overall Diameter Inch	Net Weight Lbs/Mft
HW120 01601	16	1	30	60	.33	59
HW120 01602	16	2	30	60	.58	136
HW120 01604	16	4	30	60	.67	216
HW120 01608	16	8	30	60	.90	397
HW120 01612	16	12	30	80	1.04	530
HW120 01624	16	24	30	80	1.40	960



### **INSTRUMENTATION CABLE**

- 600 Volt UL Type TC-LS, 90°C
- Single & Multiple Triads
- Individual and Overall Shield
- XLP Insulation
- Low Smoke Zero Halogen Jacket
- Tinned Copper Conductors



# **HW121 Specifications**

#### **Application:**

LifeGuard™ Low Smoke Zero Halogen\* cable is for use in instrumentation and process control applications where protection from electrostatic interference is required. LifeGuard™ cable jackets are highly flame-retardant, produce very small amounts of smoke when burned and contain no halogens. LifeGuard™ cable is ideal for applications where a high degree of safety and equipment protection is required.

LifeGuard™ cable is UL listed as Type TC-LS and approved for installation indoors or outdoors, aerially, in conduits, ducts, cable trays and direct burial in circuits not exceeding 600 volts. It may be installed in temperatures as low as -30°C and used in NEC Class 1, Division 2 hazardous locations. It is UL approved for continuous operation at 90°C in wet and dry locations, 130°C for emergency overload conditions, and 250°C for short circuit conditions.

#### **Product Features:**

- Tray rated
- · Sunlight-resistant
- Approved for direct burial
- Tinned conductors provide ease of termination and added protection in caustic environments
- Superior electrostatic interference protection from individual and overall shields
- Very low smoke production when burned
- LifeGuard™ jacket produces zero halogens during fire less toxic and corrosive
- LifeGuard™ jacket is environmentally safe lead, sulfur and halogen free
- · Highly chemical-resistant
- Very flame-retardant
- Burns to an ash does not exhibit thermoplastic drip
- Excellent compression and impact resistance
- Superior tensile strength and abrasion resistance
- Flexible jacket with low coefficient of friction

#### Conductors:

7 strand tin coated, soft annealed copper per ASTM B-33, Class B stranding per ASTM B-8

#### Insulation:

Cross-linked polyethylene (XLP) per UL Standard 44

#### **Individual Shield:**

Aluminum-polymer tape providing 100% coverage with a flexible 7 strand tinned copper drain wire

#### **Overall Shield:**

Aluminum-polymer tape providing 100% coverage with a flexible 7 strand tinned copper drain wire

#### Jacket:

Sunlight-resistant and flame-retardant, Low Smoke Zero Halogen polyolefin per UL Standard 1277. A ripcord is applied longitudinally under the jacket to facilitate stripping.

All data subject to change without notice.



#### Flame Tests:

UL Standard 1581 70,000 BTU/hr flame test

#### **Color Code:**

ICEA Method 1: black, white and red twisted triads with numbers

- UL Standard 1685
- NEC Type TC per articles 336, 392, and 501.4 (b) and Class 1 circuits per NEC article 725

Catalog No.	Size AWG	Number of Triads	Insulation Thickness/Mils	Jacket Thickness/Mils	Overall Diameter Inch	Net Weight Lbs/Mft
HW121 1601T	16	1	30	60	.35	67
HW121 01602	16	2	30	60	.64	170
HW121 01604	16	4	30	60	.74	268
HW121 01606	16	6	30	60	.93	422



# TRAY CABLE CONTROL CABLE

- 600 Volt UL Type TC-LS, 90°C
- XLP XHHW-2 Insulation
- Low Smoke Zero Halogen Jacket
- Tinned Copper Conductors



# **HW170 Specifications**

#### **Application:**

LifeGuard<sup>™</sup> Low Smoke Zero Halogen\* cable is for use in power, control and lighting circuits in a broad range of commercial and industrial applications. LifeGuard<sup>™</sup> cable jackets are highly flame-retardant, produce very small amounts of smoke when burned and contain no halogens. LifeGuard<sup>™</sup> cable is ideal for applications where a high degree of safety and equipment protection is required.

LifeGuard™ cable is UL listed as Type TC-LS and approved for installation indoors or outdoors, aerially, in conduits, ducts, cable trays and direct burial in circuits not exceeding 600 volts. It may be installed in temperatures as low as -30°C and used in NEC Class 1, Division 2 hazardous locations. It is UL approved for continuous operation at 90°C in wet and dry locations, 130°C for emergency overload conditions, and 250°C for short circuit conditions.

#### **Product Features:**

- Tray rated
- Sunlight-resistant
- Approved for direct burial
- Tinned conductors provide ease of termination and added protection in caustic environments
- Very low smoke production when burned
- LifeGuard™ jacket produces zero halogens during fire less toxic and corrosive
- LifeGuard<sup>™</sup> jacket is environmentally safe lead, sulfur and halogen free
- Highly chemical-resistant
- · Very flame-retardant
- Burns to an ash does not exhibit thermoplastic drip
- Excellent compression and impact resistance
- Superior tensile strength and abrasion resistance
- · Flexible jacket with low coefficient of friction

#### **Conductors:**

Tin coated soft annealed copper per ASTM B-33, Class B stranding per ASTM B-8

#### Insulation:

Cross-linked polyethylene (XLP) per UL Standard 44 for Type XHHW-2 conductors

#### Jacket:

Sunlight-resistant and flame-retardant, Low Smoke Zero Halogen polyolefin per UL Standard 1277 A ripcord is applied longitudinally under the jacket to facilitate stripping

#### **Flame Tests:**

UL Standard 1581 70,000 BTU/hr flame test

#### **Color Code:**

ICEA Method 1. Table E-1 or E-2

#### **Additional Standards:**

All data subject to change without notice.



Catalog No.	Size AWG	Number of Conductors	Number of Strands	Insulation Thickness/Mils	Jacket Thickness/Mils	Overall Diameter Inch	Net Weight Lbs/Mft
HW170 01002	10	2	7	30	45	.45	119
HW170 01003	10	3	7	30	45	.48	162
HW170 01004	10	4	7	30	60	.52	207
HW170 01005	10	5	7	30	60	.58	272
HW170 01007	10	7	7	30	60	.65	358
HW170 01009	10	9	7	30	60	.77	459
HW170 01012	10	12	7	30	60	.91	628
HW170 01019	10	19	7	30	60	1.05	935
HW170 01202	12	2	7	30	45	.40	87
HW170 01203	12	3	7	30	45	.42	117
HW170 01204	12	4	7	30	45	.46	147
HW170 01205	12	5	7	30	60	.50	178
HW170 01207	12	7	7	30	60	.58	253
HW170 01209	12	9	7	30	60	.68	360
HW170 01212	12	12	7	30	60	.76	409
HW170 01219	12	19	7	30	60	.93	651
HW170 01225	12	25	7	30	60	1.01	894
HW170 01230	12	30	7	30	60	1.18	1040
HW170 01237	12	37	7	30	60	1.27	1256
HW170 01402	14	2	7	30	45	.36	66
HW170 01403	14	3	7	30	45	.38	86
HW170 01404	14	4	7	30	45	.42	108
HW170 01405	14	5	7	30	45	.45	130
HW170 01407	14	7	7	30	60	.49	169
HW170 01409	14	9	7	30	60	.62	238
HW170 01412	14	12	7	30	60	.69	298
HW170 01419	14	19	7	30	60	.80	438
HW170 01425	14	25	7	30	60	.96	631
HW170 01430	14	30	7	30	60	1.04	721
HW170 01437	14	37	7	30	60	1.13	867



# TRAY CABLE - SHIELDED CONTROL CABLE

- 600 Volt UL Type TC-LS, 90°C
- Overall Shield
- XLP Insulation
- Low Smoke Zero Halogen Jacket
- Tinned Copper Conductors



# **HW171 Specifications**

- UL Standard 1685
- NEC Type TC per articles 336, 392, and 501.4 (b) and Class 1 circuits per NEC article 725

#### **Application:**

LifeGuard™ Low Smoke Zero Halogen\* cable is for use in power, control and lighting circuits in a broad range of commercial and industrial applications where shielding from ambient electrical interference is required. LifeGuard™ cable jackets are highly flame-retardant, produce very small amounts of smoke when burned and contain no halogens. LifeGuard™ cable is ideal for applications where a high degree of safety and equipment protection is required.

LifeGuard™ cable is UL listed as Type TC-LS and approved for installation indoors or outdoors, aerially, in conduits, ducts, cable trays and direct burial in circuits not exceeding 600 volts. It may be installed in temperatures as low as -30°C and used in NEC Class I and II, Division 2 hazardous locations. It is UL approved for continuous operation at 90°C in wet and dry locations, 130°C for emergency overload conditions, and 250°C for short circuit conditions.

#### **Product Features:**

- Tray rated
- Sunlight-resistant
- Approved for direct burial
- Tinned conductors provide ease of termination and added protection in caustic environments
- Overall shield provides protection from electrostatic interference
- Very low smoke production when burned
- LifeGuard<sup>™</sup> jacket produces zero halogens during fire less toxic and corrosive
- LifeGuard™ jacket is environmentally safe lead, sulfur and halogen free
- · Highly chemical-resistant
- · Very flame-retardant
- Burns to an ash does not exhibit thermoplastic drip
- Excellent compression and impact resistance
- Superior tensile strength and abrasion resistance
- Flexible jacket with low coefficient of friction

#### **Conductors:**

Tin coated soft annealed copper per ASTM B-33, Class B stranding per ASTM B-8

#### Insulation:

Cross-linked polyethylene (XLP) per UL Standard 44

#### **Overall Shield:**

Aluminum-polymer tape providing 100% coverage with a flexible 7 strand tinned copper drain wire

#### Jacket:

Sunlight-resistant and flame-retardant, Low Smoke Zero Halogen polyolefin per UL Standard 1277 A ripcord is applied longitudinally under the jacket to facilitate stripping

#### Flame Tests:

UL Standard 1581 70,000 BTU/hr flame test

All data subject to change without notice.

\* Some cable insulations may contain trace amounts of halogens.



#### **Color Code:**

ICEA Method 1, Table E-1 or Table E-2

- UL Standard 1685
- NEC Type TC per articles 336, 392, and 501.4 (b) and Class 1 circuits per NEC article 725

Catalog No.	Size AWG	Number of Conductors	Insulation Thickness/Mils	Jacket Thickness/Mils	Overall Diameter Inch	Net Weight Lbs/Mft
HW171 01602	16	2	30	45	.33	59
HW171 01603	16	3	30	45	.35	67
HW171 01604	16	4	30	45	.38	92
HW171 01605	16	5	30	45	.42	109
HW171 01607	16	7	30	45	.45	135
HW171 01609	16	9	30	45	.56	188
HW171 01612	16	12	30	45	.62	232
HW171 01615	16	15	30	60	.69	281
HW171 01619	16	19	30	60	.72	322



### TRAY CABLE - POWER CABLE

- 600 Volt UL Type TC-LS, 90°C
- XLP XHHW-2 Insulation
- Low Smoke Zero Halogen Jacket
- Tinned Copper Conductors



# **HW172 Specifications**

#### **Application:**

LifeGuard™ Low Smoke Zero Halogen\* cable is for use in power, control and lighting circuits in a broad range of commercial and industrial applications. LifeGuard™ cable jackets are highly flame-retardant, produce very small amounts of smoke when burned and contain no halogens. LifeGuard™ cable is ideal for applications where a high degree of safety and equipment protection is required.

LifeGuard™ cable is UL listed as Type TC-LS and approved for installation indoors or outdoors, aerially, in conduits, ducts, cable trays and direct burial in circuits not exceeding 600 volts. It may be installed in temperatures as low as -30°C and used in NEC Class I and II, Division 2 hazardous locations. It is UL approved for continuous operation at 90°C in wet and dry locations, 130°C for emergency overload conditions, and 250°C for short circuit conditions.

#### **Product Features:**

- Tray rated
- · Sunlight-resistant
- · Approved for direct burial
- Tinned conductors provide ease of termination and added protection in caustic environments
- Very low smoke production when burned
- LifeGuard™ jacket produces zero halogens during fire less toxic and corrosive
- LifeGuard™ jacket is environmentally safe lead, sulfur and halogen free
- · Highly chemical-resistant
- · Very flame-retardant
- Burns to an ash does not exhibit thermoplastic drip
- Excellent compression and impact resistance
- Superior tensile strength and abrasion resistance
- Flexible jacket with low coefficient of friction

#### **Conductors:**

Tin coated soft annealed copper per ASTM B-33, Class B stranding per ASTM B-8

#### Insulation:

Cross-linked polyethylene (XLP) per UL Standard 44 for Type XHHW-2 conductors

#### **Grounding Conductor:**

Tin coated soft annealed copper per ASTM B-33, Class B stranding per ASTM B-8 sized in accordance with UL Standard 1277

#### Jacket:

Sunlight-resistant and flame-retardant, Low Smoke Zero Halogen polyolefin per UL Standard 1277. A ripcord is applied longitudinally under the jacket to facilitate stripping

#### **Flame Test:**

UL Standard 1581 70,000 BTU/hr flame test



#### **Color Code:**

ICEA Method 4

- UL Standard 1685
- NEC Type TC per articles 336, 392, and 501.4 (b) and Class 1 circuits per NEC article 725

Catalog No.	Size AWG/kcmil	Number of Conductors	Number of Strands	Insulation Thickness/Mils	Ground Wire Size AWG	Jacket Thickness/Mils	Overall Diameter Inch	Net Weight Lbs/Mft
HW172 00803	8	3	7	45		60	.63	238
HW172 0803G	8	3	7	45	10	60	.63	267
HW172 00804	8	4	7	45		60	.70	305
HW172 0804G	8	4	7	45	10	60	.70	339
HW172 00603	6	3	7	45		60	.71	390
HW172 0603G	6	3	7	45	8	60	.71	437
HW172 00604	6	4	7	45		60	.78	497
HW172 0604G	6	4	7	45	8	60	.78	495
HW172 00408	4	3	7	45		80	.81	564
HW172 0408G	4	3	7	45	8	80	.81	612
HW172 00404	4	4	7	45		80	.94	763
HW172 0404G	4	4	7	45	8	80	.94	814
HW172 0203G	2	3	7	45	6	80	.98	867
HW172 0204G	2	4	7	45	6	80	1.08	1087
HW172 1003G	1/0	3	19	55	6	80	1.20	1390
HW172 2003G	2/0	3	19	55	6	80	1.30	1676
HW172 4003G	4/0	3	19	55	4	80	1.53	2523
HW172 4004G	4/0	4	19	55	4	110	1.79	3630
HW172 2503G	250	3	37	65	4	110	1.78	3296
HW172 2504G	250	4	37	65	3	110	1.90	4210
HW172 3503G	350	3	37	65	3	110	2.00	3643
HW172 3504G	350	4	37	65	3	110	2.21	4743
HW172 5003G	500	3	37	65	2	110	2.29	6116
HW172 5004G	500	4	37	65	2	110	2.54	7881
HW172 7503G	750	3	61	80	2/0	140	2.81	9101



# TRAY CABLE - SUBSTATION CONTROL CABLE

- 600 Volt UL Type TC-LS, 90°C
- Corrugated 5 Mil Copper Tape Shield
- XLP XHHW-2 Insulation
- Low Smoke Zero Halogen Jacket
- Tinned Copper Conductors



# **HW173 Specifications**

#### **Application:**

LifeGuard™ Low Smoke Zero Halogen\* cable is for use in power, control and lighting circuits in a broad range of utility substation applications where shielding from ambient electrical interference is required. LifeGuard™ cable jackets are highly flame-retardant, produce very small amounts of smoke when burned and contain no halogens. LifeGuard™ cable is ideal for applications where a high degree of safety and equipment protection is required.

LifeGuard™ cable is UL listed as Type TC-LS and approved for installation indoors or outdoors, aerially, in conduits, ducts, cable trays and direct burial in circuits not exceeding 600 volts. It may be installed in temperatures as low as -30°C and used in NEC Class I and II, Division 2 hazardous locations. It is UL approved for continuous operation at 90°C in wet and dry locations, 130°C for emergency overload conditions, and 250°C for short circuit conditions.

#### **Product Features:**

- Tray rated
- Sunlight-resistant
- Approved for direct burial
- Tinned conductors provide ease of termination and added protection in caustic environments
- Superior electrostatic interference protection from copper tape shield
- Superior conductor protection from copper tape shield
- Very low smoke production when burned
- LifeGuard™ jacket produces zero halogens during fire less toxic and corrosive
- LifeGuard<sup>™</sup> jacket is environmentally safe lead, sulfur and halogen free
- Highly chemical-resistant
- · Very flame-retardant
- Burns to an ash does not exhibit thermoplastic drip
- Excellent compression and impact resistance
- Superior tensile strength and abrasion resistance
- Flexible jacket with low coefficient of friction

#### **Conductors:**

Tin coated soft annealed copper per ASTM B-33, Class B stranding per ASTM B-8

#### Insulation:

Cross-linked polyethylene (XLP) per UL Standard 44 for Type XHHW-2 conductors

#### **Overall Shield:**

Longitudinally applied 5 mil corrugated copper tape shield

#### **Grounding Conductor:**

Tin coated soft annealed copper per ASTM B-33, Class B stranding per ASTM B-8 sized in accordance with UL Standard 1277

#### Jacket:

Sunlight-resistant and flame-retardant, Low Smoke Zero Halogen polyolefin per UL Standard 1277. A ripcord is applied longitudinally under the jacket to facilitate stripping



#### Flame Test:

UL Standard 1581 70,000 BTU/hr flame test

#### **Color Code:**

ICEA Method 1, Table E-1

- UL Standard 1685
- NEC Type TC per articles 336, 392, and 501.4 (b) and Class 1 circuits per NEC article 725

Catalog No.	Size AWG	Number of Conductors	Insulation Thickness/Mils	Jacket Thickness/Mils	Overall Diameter Inch	Net Weight Lbs/Mft
HW173 01004	10	4	30	45	.62	265
HW173 01007	10	7	30	60	.72	408
HW173 01012	10	12	30	80	.96	695
HW173 01019	10	19	30	80	1.12	1015
HW173 01204	12	4	30	45	.52	182
HW173 01207	12	7	30	45	.65	296
HW173 01212	12	12	30	60	.82	463
HW173 01219	12	19	30	80	.99	718
HW173 01404	14	4	30	45	.48	144
HW173 01407	14	7	30	45	.60	231
HW173 01412	14	12	30	60	.75	348
HW173 01419	14	19	30	80	.90	534



### TRAY CABLE - SUBSTATION **POWER CABLE**

- 600 Volt UL Type TC-LS, 90°C
- Corrugated 5 Mil Copper Tape Shield
- XLP XHHW-2 Insulation
- Low Smoke Zero Halogen Jacket
- Tinned Copper Conductors



# **HW174 Specifications**

#### **Application:**

LifeGuard™ Low Smoke Zero Halogen\* cable is for use in power, control and lighting circuits in a broad range of utility substation applications where shielding from ambient electrical interference is required. LifeGuard™ cable jackets are highly flame-retardant, produce very small amounts of smoke when burned and contain no halogens. LifeGuard™ cable is ideal for applications where a high degree of safety and equipment protection is required.

LifeGuard™ cable is UL listed as Type TC-LS and approved for installation indoors or outdoors, aerially, in conduits, ducts, cable trays and direct burial in circuits not exceeding 600 volts. It may be installed in temperatures as low as -30°C and used in NEC Class I and II, Division 2 hazardous locations. It is UL approved for continuous operation at 90°C in wet and dry locations, 130°C for emergency overload conditions, and 250°C for short circuit conditions.

#### **Product Features:**

- Tray rated
- · Sunlight-resistant
- Approved for direct burial
- Tinned conductors provide ease of termination and added protection in caustic environments
- Superior electrostatic interference protection from copper tape shield
- Superior conductor protection from copper tape shield
- Very low smoke production when burned
- LifeGuard™ jacket produces zero halogens during fire less toxic and corrosive
   LifeGuard™ jacket is environmentally safe lead, sulfur and halogen free
- · Highly chemical-resistant
- · Very flame-retardant
- Burns to an ash does not exhibit thermoplastic drip
- Excellent compression and impact resistance
- Superior tensile strength and abrasion resistance
- · Flexible jacket with low coefficient of friction

#### **Conductors:**

Tin coated soft annealed copper per ASTM B-33, Class B stranding per ASTM B-8

#### Insulation:

Cross-linked polyethylene (XLP) per UL Standard 44 for Type XHHW-2 conductors

#### **Overall Shield:**

Longitudinally applied 5 mil corrugated copper tape shield

#### **Grounding Conductor:**

Soft annealed copper per ASTM B-3, Class B stranding per ASTM B-8 sized in accordance with UL Standard 1277

#### Jacket:

Sunlight-resistant and flame-retardant, Low Smoke Zero Halogen polyolefin per UL Standard 1277. A ripcord is applied longitudinally under the jacket to facilitate stripping

All data subject to change without notice.



#### Flame Test:


UL Standard 1581 70,000 BTU/hr flame test

#### **Color Code:**

ICEA Method 1, Table E-1

- UL Standard 1685
- NEC Type TC per articles 336, 392, and 501.4 (b) and Class 1 circuits per NEC article 725

Catalog No.	Size AWG/kcmil	Number of Conductors	Insulation Thickness/Mils	Jacket Thickness/Mils	Ground Wire Size AWG	Overall Diameter Inch	Net Weight Lbs/Mft
HW174 00804	8	4	45	60		.76	422
HW174 0804G	8	4	45	60	10	.76	475
HW174 00604	6	4	45	60		.89	511
HW174 0604G	6	4	45	60	8	.89	577
HW174 00404	4	4	45	60		1.01	750
HW174 0404G	4	4	45	60	8	1.01	808
HW174 00204	2	4	45	80		1.15	890
HW174 0204G	2	4	45	80	6	1.15	960
HW174 1004G	1/0	4	55	80	6	1.46	2057
HW174 2004G	2/0	4	55	80	6	1.56	2464
HW174 4004G	4/0	4	55	110	4	1.80	3640
HW174 2503G	250	3	65	110	4	1.75	3265
HW174 3503G	350	3	65	110	3	2.01	3653
HW174 5003G	500	3	65	110	2	2.30	6126



- 5KV/8KV UL Type MV-105-LS, 105°C
- Single Conductor, Shielded
- EPR Insulation
- Low Smoke Zero Halogen Jacket
- 5KV 133%, 8KV 100% Insulation Level
- Copper Conductor



# **HW220 Specifications**

#### **Application:**

LifeGuard™ Low Smoke Zero Halogen cable is for use in power circuits in chemical plants, refineries, steel mills, industrial plants, commercial buildings, utility substations and generating stations. It may be installed in open air, conduit, duct, cable tray when CT rated, or direct buried in earth, in wet and dry locations. It is highly flame-retardant, produces very small amounts of smoke when burned and contains no halogens. LifeGuard™ cable is ideal for applications where a high degree of safety and equipment protection is required.

It is UL approved for use at 105°C for continuous operation, 140°C for emergency overload conditions, and 250°C for short circuit conditions.

#### **Product Features:**

- Cable tray rated on sizes 1/0 AWG and larger
- Sunlight-resistant
- Approved for direct burial
- Very low smoke production when burned
- Produces zero halogens during fire less toxic and corrosive
- Environmentally safe lead, sulfur and halogen free
- · Highly chemical-resistant
- Very flame-retardant
- Burns to an ash does not exhibit thermoplastic drip
- Excellent compression and impact resistance
- Superior tensile strength and abrasion resistance
- Flexible jacket with low coefficient of friction

#### Conductor:

Compressed soft annealed copper per ASTM B-3, Class B stranding per ASTM B-8, with a semi-conducting conductor shield

#### Insulation:

Ethylene propylene rubber (EPR) per ICEA S-97-682 Type III with a semi-conducting insulation shield

#### Shield:

Uncoated copper tape with a 25% overlap per ICEA S-97-682

#### Jacket:

Sunlight-resistant and flame-retardant, Low Smoke Zero Halogen polyolefin per UL Standard 1072 and ICEA T-33-655-1994 Section 5-4

#### Flame Tests:

CT listed sizes 1/0AWG and larger

- IEEE 383 70,000 BTU/hr flame test
- IEEE 1202 70,000 BTU/hr flame test

- UL 1685
- AEIC C5-8



Catalog No.	Size AWG/kcmil	Number of Strands	Insulation Thickness/Mils	Insulation Diameter inch	Jacket Thickness/Mils	Overall Diameter Inch	Net Weight Lbs/Mft
HW220 00601	6	7	115	.43	60	.63	286
HW220 00401	4	7	115	.50	60	.71	350
HW220 00201	2	7	115	.56	60	.77	460
HW220 00101	1	19	115	.60	60	.81	565
HW220 10101	1/0	19	115	.64	60	.84	620
HW220 20101	2/0	19	115	.68	80	.93	755
HW220 30101	3/0	19	115	.73	60	.99	890
HW220 40101	4/0	19	115	.79	80	1.04	1055
HW220 25001	250	37	115	.85	80	1.09	1205
HW220 35001	350	37	115	.95	80	1.20	1570
HW220 50001	500	37	115	1.08	80	1.34	2115
HW220 75001	750	61	115	1.27	80	1.53	2995
HW220 10001	1000	61	115	1.42	80	1.68	3870



- 8KV UL Type MV-105-LS, 105°C
- Single Conductor, Shielded
- EPR Insulation
- Low Smoke Zero Halogen Jacket
- 133% Insulation Level
- Copper Conductor



# **HW221 Specifications**

#### **Application:**

LifeGuard™ Low Smoke Zero Halogen cable is for use in power circuits in chemical plants, refineries, steel mills, industrial plants, commercial buildings, utility substations and generating stations. It may be installed in open air, conduit, duct, cable tray when CT rated, or direct buried in earth, in wet and dry locations. It is highly flame-retardant, produces very small amounts of smoke when burned and contains no halogens. LifeGuard™ cable is ideal for applications where a high degree of safety and equipment protection is required.

It is UL approved for use at 105°C for continuous operation, 140°C for emergency overload conditions, and 250°C for short circuit conditions.

#### **Product Features:**

- Cable tray rated on sizes 1/0 AWG and larger
- Sunlight-resistant
- Approved for direct burial
- Very low smoke production when burned
- Produces zero halogens during fire less toxic and corrosive
- ullet Environmentally safe lead, sulfur and halogen free
- · Highly chemical-resistant
- Very flame-retardant
- Burns to an ash does not exhibit thermoplastic drip
- Excellent compression and impact resistance
- Superior tensile strength and abrasion resistance
- Flexible jacket with low coefficient of friction

#### Conductor:

Compressed soft annealed copper per ASTM B-3, Class B stranding per ASTM B-8, with a semi-conducting conductor shield

#### Insulation:

Ethylene propylene rubber (EPR) per ICEA S-97-682 Type III with a semi-conducting insulation shield

#### Shield:

Uncoated copper tape with a 25% overlap per ICEA S-97-682

#### Jacket:

Sunlight-resistant and flame-retardant, Low Smoke Zero Halogen polyolefin per UL Standard 1072 and ICEA T-33-655-1994 Section 5-4

#### Flame Tests:


CT listed sizes 1/0AWG and larger

- $\bullet$  IEEE 383 70,000 BTU/hr flame test
- IEEE 1202 70,000 BTU/hr flame test

- UL 1685
- AEIC C5-8



Catalog No.	Size AWG/kcmil	Number of Strands	Insulation Thickness/Mils	Insulation Diameter inch	Jacket Thickness/Mils	Overall Diameter Inch	Net Weight Lbs/Mft
HW221 00201	2	7	140	.813	60	.81	512
HW221 10101	1/0	19	140	.920	80	.93	711
HW221 20101	2/0	19	140	.960	80	.98	822
HW221 40101	4/0	19	140	1.065	80	1.09	1136
HW221 35001	350	37	140	1.225	80	1.25	1669
HW221 50001	500	37	140	1.350	80	1.39	2211



- 15KV UL Type MV-105-LS, 105°C
- · Single Conductor, Shielded
- EPR Insulation
- Low Smoke Zero Halogen Jacket
- 133% Insulation Level
- Copper Conductor



# **HW222 Specifications**

#### **Application:**

LifeGuard™ Low Smoke Zero Halogen cable is for use in power circuits in chemical plants, refineries, steel mills, industrial plants, commercial buildings, utility substations and generating stations. It may be installed in open air, conduit, duct, cable tray when CT rated, or direct buried in earth, in wet and dry locations. It is highly flame-retardant, produces very small amounts of smoke when burned and contain no halogens. LifeGuard™ cable is ideal for applications where a high degree of safety and equipment protection is required.

It is UL approved for use at  $105^{\circ}$ C for continuous operation,  $140^{\circ}$ C for emergency overload conditions, and  $250^{\circ}$ C for short circuit conditions.

#### **Product Features:**

- Cable tray rated on sizes 1/0 AWG and larger
- · Sunlight-resistant
- Approved for direct burial
- Very low smoke production when burned
- Produces zero halogens during fire less toxic and corrosive
- Environmentally safe lead, sulfur and halogen free
- · Highly chemical-resistant
- Very flame-retardant
- Burns to an ash does not exhibit thermoplastic drip
- Excellent compression and impact resistance
- Superior tensile strength and abrasion resistance
- Flexible jacket with low coefficient of friction

#### **Conductor:**

Compressed soft annealed copper per ASTM B-3, Class B stranding per ASTM B-8, with a semi-conducting conductor shield.

#### Insulation:

Ethylene propylene rubber (EPR) per ICEA S-97-682 Type III with a semi-conducting insulation shield

#### Shield

Uncoated copper tape with a 25% overlap per ICEA S-97-682

#### Jacket:

Sunlight-resistant and flame-retardant, Low Smoke Zero Halogen polyolefin per UL Standard 1072 and ICEA T-33-655-1994 Section 5-4

#### Flame Tests:

CT listed sizes 1/0AWG and larger

- IEEE 383 70,000 BTU/hr flame test
- IEEE 1202 70,000 BTU/hr flame test

- UL 1685
- AEIC C5-8



Catalog No.	Size AWG/kcmil	Number of Strands	Insulation Thickness/Mils	Insulation Diameter/Inch	Jacket Thickness/Mils	Overall Diameter Inch	Net Weight Lbs/Mft
HW222 00201	2	7	220	.77	80	1.02	685
HW222 00101	1	19	220	.81	80	1.06	760
HW222 10101	1/0	19	220	.85	80	1.10	840
HW222 20101	2/0	19	220	.89	80	1.14	955
HW222 30101	3/0	19	220	.95	80	1.19	1115
HW222 40101	4/0	19	220	1.00	80	1.25	1275
HW222 25001	250	37	220	1.06	80	1.33	1465
HW222 35001	350	37	220	1.16	80	1.43	1840
HW222 50001	500	37	220	1.29	80	1.56	2395
HW222 75001	750	61	220	1.48	110	1.81	3415
HW222 10001	1000	61	220	1.63	110	1.98	4435



### IMPERVIOUS CONTINUOUSLY WELDED ARMOR CONTROL CABLE

- 600 Volt UL Type MC-HL, CT Use, 90°
- Low Smoke Zero Halogen Jacket
- Tinned Copper Conductors



# **HW320 Specifications**

#### **Application:**

LifeGuard™ Low Smoke Zero Halogen\* cable is for use in power, control and lighting circuits in a broad range of commercial and industrial applications. The impervious armor provides maximum conductor protection and prevents the entrance of water, gas and corrosive elements into the electrical core. LifeGuard™ cable jackets are highly flame-retardant, produce very small amounts of smoke when burned and contain no halogens. LifeGuard™ cable is ideal for applications where a high degree of safety and equipment protection is required.

LifeGuard™ cable is UL listed, Type MC-LS per UL Standard 2225 and approved for installation indoors or outdoors, aerially, in conduits, ducts, cable trays and direct burial in circuits not exceeding 600 volts. It may be installed in temperatures as low as -30°C and used in NEC Class 1, Division 1 hazardous locations. It is UL approved for continuous operation at 90°C in wet and dry locations, 130°C for emergency overload conditions, and 250°C for short circuit conditions.

Impervious continuously welded corrugated aluminum armor is recommended as an economical alternative to wire in conduit systems.

#### **Product Features:**

- Tray rated
- · Sunlight-resistant
- Approved for direct burial
- Tinned conductors provide ease of termination and added protection in caustic environments
- Very low smoke production when burned
- LifeGuard™ jacket produces zero halogens during fire less toxic and corrosive
- LifeGuard<sup>™</sup> jacket is environmentally safe lead, sulfur and halogen free
- · Highly chemical-resistant
- · Very flame-retardant
- Burns to an ash does not exhibit thermoplastic drip
- Excellent compression and impact resistance
- Superior tensile strength and abrasion resistance
- Flexible jacket with low coefficient of friction

#### **Conductors:**

Tin coated soft annealed copper per ASTM B-33, Class B stranding per ASTM B-8

#### Insulation:

Cross-linked polyethylene (XLP) per ICEA S-95-658 and UL Standard 44 for Type XHHW-2 conductors

#### **Grounding Conductor:**

Soft annealed copper per ASTM B-3, Class B stranding per ASTM B-8 sized in accordance with UL Standard 1227

#### **Armor:**

Impervious continuously welded and corrugated aluminum



#### Jacket:

Sunlight-resistant and flame-retardant, Low Smoke Zero Halogen polyolefin per UL Standard 1277.

#### Flame Tests:

IEEE 1202 70,000 BTU/hr flame test
IEEE 383 70,000 BTU/hr flame test
ICEA T-29-520 210,000 BTU/hr flame test

#### **Color Code:**

ICEA Method 1, Table E-2

- UL 1685
- NEMA WC70

Catalog No.	Size AWG	No. of Conductors	No. of Strands	Insulation Thickness/Mils	Grd.Wire Size	Armor Dia./ In.	Jacket Thickness/Mils	Overall Dia./ In.	Net Weight Lbs/Mft
HW320 01402	14	2	7	30	14	.52	60	.64	180
HW320 01403	14	3	7	30	14	.56	60	.68	210
HW320 01404	14	4	7	30	14	.60	60	.72	241
HW320 01407	14	7	7	30	14	.64	60	.76	278
HW320 01409	14	9	7	30	14	.74	60	.86	337
HW320 01412	14	12	7	30	14	.83	60	.95	412
HW320 01419	14	19	7	30	14	.91	60	1.03	557
HW320 01437	14	37	7	30	14	1.30	60	1.42	987
HW320 01202	12	2	7	30	12	.56	60	.68	215
HW320 01203	12	3	7	30	12	.60	60	.72	255
HW320 01204	12	4	7	30	12	.64	60	.76	296
HW320 01207	12	7	7	30	12	.69	60	.81	350
HW320 01209	12	9	7	30	12	.83	60	.95	435
HW320 01212	12	12	7	30	12	.88	60	.98	513
HW320 01219	12	19	7	30	12	1.06	60	1.16	730
HW320 01237	12	37	7	30	12	1.42	60	1.52	1315
HW320 01002	10	2	7	30	10	.61	60	.71	258
HW320 01003	10	3	7	30	10	.65	60	.75	310
HW320 01004	10	4	7	30	10	.70	60	.80	356
HW320 01007	10	7	7	30	10	.79	60	.89	450
HW320 01009	10	9	7	30	10	.88	60	.98	555
HW320 01012	10	12	7	30	10	1.06	60	1.12	700



### IMPERVIOUS CONTINUOUSLY WELDED ARMOR POWER CABLE

- 600 Volt UL Type MC-LS, CT Use, 90°
- Low Smoke Zero Halogen Jacket
- Tinned Copper Conductors



# **HW321 Specifications**

#### **Application:**

LifeGuard™ Low Smoke Zero Halogen\* cable is for use in power, control and lighting circuits in a broad range of commercial and industrial applications. The impervious armor provides maximum conductor protection and prevents the entrance of water, gas and corrosive elements into the electrical core. LifeGuard™ cable jackets are highly flame-retardant, produce very small amounts of smoke when burned and contain no halogens. LifeGuard™ cable is ideal for applications where a high degree of safety and equipment protection is required.

LifeGuard™ cable is UL listed, Type MC-LS per UL Standard 2225 and approved for installation indoors or outdoors, aerially, in conduits, ducts, cable trays and direct burial in circuits not exceeding 600 volts. It may be installed in temperatures as low as -30°C and used in NEC Class 1, Division 1 hazardous locations. It is UL approved for continuous operation at 90°C in wet and dry locations, 130°C for emergency overload conditions, and 250°C for short circuit conditions.

Impervious continuously welded and corrugated aluminum armor is recommended as an economical alternative to wire in conduit systems.

#### **Product Features:**

- Tray rated
- · Sunlight-resistant
- Approved for direct burial
- Tinned conductors provide ease of termination and added protection in caustic environments
- Very low smoke production when burned
- LifeGuard™ jacket produces zero halogens during fire less toxic and corrosive
- LifeGuard™ jacket is environmentally safe lead, sulfur and halogen free
- · Highly chemical-resistant
- · Very flame-retardant
- Burns to an ash does not exhibit thermoplastic drip
- Excellent compression and impact resistance
- · Superior tensile strength and abrasion resistance
- · Flexible jacket with low coefficient of friction

#### **Conductors:**

Tin coated soft annealed copper per ASTM B-33, Class B stranding per ASTM B-8.

#### Insulation:

Cross-linked polyethylene (XLP) per ICEA S-95-658 and UL Standard 44 for Type XHHW-2 conductors

#### **Grounding Conductor:**

Soft annealed copper per ASTM B-3, Class B stranding per ASTM B-8 sized in accordance with UL Standard 1227

#### **Armor:**

Impervious continuously welded and corrugated aluminum

#### Jacket:

Sunlight-resistant and flame-retardant, Low Smoke Zero Halogen polyolefin per UL Standard 1277.



#### Flame Tests:

IEEE 1202 70,000 BTU/hr flame test
IEEE 383 70,000 BTU/hr flame test
ICEA T-29-520 210,000 BTU/hr flame test

#### **Color Code:**

ICEA Method 4

- UL 1685
- NEMA WC70

Catalog No.	Size AWG	No. of Conductors	No. of Strands	Insulation Thickness/Mils	Grd.Wire Size	Armor Dia./ In.	Jacket Thickness/Mils	Overall Dia./ In.	Net Weight Lbs/Mft
HW321 00803	8	3	7	45	10	.78	60	.90	437
HW321 00804	8	4	7	45	10	.83	60	.95	507
HW321 00603	6	3	7	45	8	.87	60	.99	585
HW321 00604	6	4	7	45	8	.91	60	1.03	683
HW321 00403	4	3	7	45	8	.91	60	1.03	747
HW321 00404	4	4	7	45	8	1.05	60	1.17	919
HW321 00203	2	3	7	45	6	1.30	60	1.42	1377
HW321 00204	2	4	7	45	6	1.30	60	1.42	1356
HW321 00103	1	3	19	55	6	1.30	60	1.42	1330
HW321 00104	1	4	19	55	6	1.43	60	1.55	1642
HW321 10103	1/0	3	19	55	6	1.35	60	1.47	1566
HW321 10104	1/0	4	19	55	6	1.47	60	1.59	1950
HW321 20103	2/0	3	19	55	6	1.47	60	1.59	1930
HW321 20104	2/0	4	19	55	4	1.59	70	1.73	2420
HW321 40103	4/0	3	19	55	6	1.67	70	1.81	2782
HW321 40104	4/0	4	19	55	4	1.87	70	2.01	3548
HW321 25003	250	3	37	65	3	1.87	70	2.01	3269
HW321 25004	250	4	37	65	4	2.04	70	2.18	4116
HW321 35003	350	3	37	65	3	2.04	70	2.18	4376
HW321 35004	350	4	37	65	3	2.29	85	2.46	5633
HW321 50003	500	3	37	65	2	2.43	85	2.60	6041
HW321 50004	500	4	37	65	2	2.67	85	2.84	7891
HW321 75003	750	3	61	80	1	2.93	85	3.10	8906
HW321 75004	750	4	61	80	1	3.22	95	3.41	11530



# **Comparative Jacket Compound Properties\***Relative Performance Data

	JACKET COMPOUND MATERIALS							
PROPERTIES	LS-ZH	(FR-PVC)	(PE)	(CPE)	NEOPRENE®	HYPALON® (CSPE)		
MECHANICAL Compression Resistance Tensile Strength Elongation Abrasion Resistance Flexibility	EXCELLENT EXCELLENT EXCELLENT EXCELLENT GOOD	GOOD EXCELLENT GOOD GOOD GOOD	EXCELLENT EXCELLENT EXCELLENT EXCELLENT FAIR	EXCELLENT EXCELLENT EXCELLENT EXCELLENT FAIR	EXCELLENT EXCELLENT EXCELLENT GOOD EXCELLENT	EXCELLENT EXCELLENT EXCELLENT GOOD EXCELLENT		
ENVIRONMENTAL  Acetone Acid,Nitric Alcohol, Wood Creosote Ethyl Acetate Gasoline Oil, Fuel Potassium Hydroxide Sunlight Resistance Water (fresh & salt)	GOOD EXCELLENT GOOD GOOD GOOD EXCELLENT EXCELLENT EXCELLENT EXCELLENT EXCELLENT EXCELLENT	POOR EXCELLENT FAIR POOR POOR GOOD GOOD GOOD GOOD	GOOD EXCELLENT GOOD GOOD EXCELLENT FAIR EXCELLENT EXCELLENT EXCELLENT	FAIR EXCELLENT GOOD FAIR FAIR EXCELLENT EXCELLENT EXCELLENT EXCELLENT EXCELLENT	POOR EXCELLENT FAIR FAIR POOR POOR GOOD GOOD EXCELLENT POOR	FAIR EXCELLENT GOOD FAIR FAIR POOR GOOD EXCELLENT EXCELLENT EXCELLENT		
FLAME Flame Resistance Smoke Test	EXCELLENT EXCELLENT	GOOD POOR	POOR GOOD	EXCELLENT GOOD	EXCELLENT GOOD	EXCELLENT Poor		
SAFETY Corrosivity Toxicity Sulfur/Antimony Lead Halogen	LOW LOW NONE NONE NONE	HIGH HIGH HIGH M-HIGH HIGH	LOW HIGH NONE NONE NONE	M-HIGH M-HIGH HIGH LOW M-HIGH	HIGH M-HIGH HIGH HIGH HIGH	HIGH M-HIGH HIGH HIGH HIGH		
RELEVANT TEMPERATURES  Minimum Installation Temp. (C)  Maximum Operating Temp. (C)  Dimensional Stability Under Heat	(-30) 90 GOOD	(-10) 90 GOOD	(-40) 75 Fair	(-40) 90 GOOD	(-20) 90 Excellent	(-20) 90 Excellent		
OTHER Oxygen Index (ASTM2863) Colorable	39% YES	26% YES	17% YES	28% NO	35% NO	33% LIMITED		





The information contained in this catalog is derived from many sources, including numerous third-party manufacturers and suppliers over which Houston Wire & Cable Company (HWC) has no control. No effort has been made to continually verify independently the original or continued accuracy of such information. HWC does not warrant, or in any manner assume responsibility for, the accuracy of the product pictures, descriptions, dimensions, characteristics, capabilities, uses or similar information contained herein. Also, all such information is subject to change from time to time without notice and HWC assumes no responsibility for revising the catalog to reflect such changes.

ACCORDINGLY, THE AVAILABILITY AND SUITABILITY FOR SPECIFIC PRODUCTS IS THE RESPONSIBILITY OF THE DESIGN ENGINEER. THE PRODUCT'S INTENDED PURPOSE SHOULD BE CONFIRMED AT THE TIME OF ORDER AND THE CONFORMITY OF ALL PRODUCTS TO ORDER SPECIFICATIONS SHOULD BE VERIFIED AT THE TIME OF DELIVERY.





1-800-HOUWIRE www.houwire.com